## Progressive®ASSEMBLY INSTRUCTION furniture Item No: D847-12

Description: COUNTER TABLE

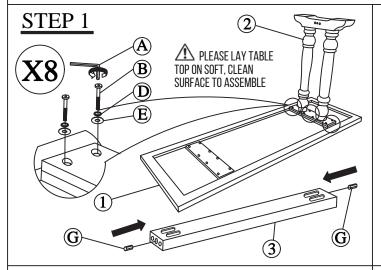


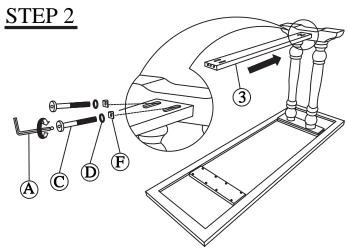
## IMPORTANT NOTE:

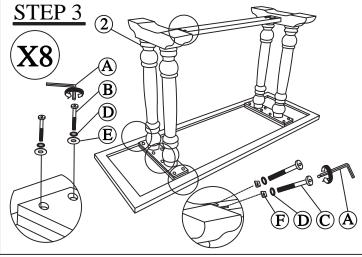
- •Place all wooden parts on a clean and smooth surface such as a rug or carpet to avoid the parts from being scratched.
- •Check to be sure that you have all parts and hardware.
- •Remove all wrapping materials, including staples & packing straps before you start to assemble.
- •Do not tighten all screws/bolts until all completely assembled.
- •Keep all hardware parts out of reach of children.

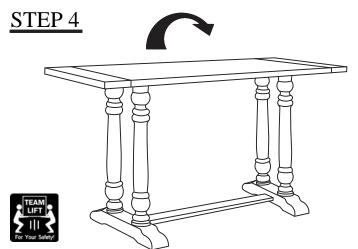
PARTS LIST			
NO.	COMPONENT	QTY.	
1	TABLE TOP	1 PCS	
2	TABLE LEG	2 PCS	
3	BOTTOM STRETCHER	1 PCS	

HARDWARE LIST			
NO.	DESCRIPTION	QTY.	
A	M4 x 110MM ALLEN KEY	1 PCS	
В	M6 x 35MM JCBC BOLT	16 PCS	
C	M6 x 50MM JCBC BOLT	4 PCS	
D	M6 x 13MM SPRING WASHER	20 PCS	
Е	M6 x 19MM FLAT WASHER 0	16 PCS	
F	D SHAPE SPACER	4 PCS	
G	M10 x 30MM WOOD DOWEL	2 PCS	









MADE IN MALAYSIA 20200725